

# Early Voting, Election Day & Emergency Voting Plans 2020 AUGUST PRIMARY ELECTION

**Maricopa County Elections Department** 



# 2020 August Primary Election

COVID-19 Response

#### Maricopa County is providing voters with safe voting options

It is critical that Maricopa County provide voters with a safe and secure primary election. When developing our plan for the primary election, our top priority was to provide voters safe voting options so they can cast their ballot in the manner in which they choose.

Voters will be able to cast their ballot by mail, dropping their early ballot off at a drop box locations, or by visiting an in-person voting location. *These options will provide accessible, secure, reliable and safe voting options.* 





# FACTORS IMPACTING THE 2020 ELECTIONS

#### BALLOTS AND ENVELOPES

- O Order lead time of 3 ½ months
- Paper shortages
- O Over 8,000 ballot styles in August

#### **EXISTING POLLING LOCATIONS**

- O Non-responsive
- O Not available
- O Too small for physical distancing

#### **POLL WORKERS**

- Prior election experience is required & needed
- Traditional Model: 3,600 vs. Revised Model: 1,000
- Physical Distancing Training Considerations (Classes begin in June / 10 attendees)
- PW Correspondence: "Will only work if voting locations are safe"

#### PERSONAL SAFETY AND CLEANING SUPPLIES

- We need masks, gloves, disinfecting wipes, hand sanitizer
- Products are in short supply, however, some of our back orders are being fulfilled.





## KEY DATES August 2020 Primary Election



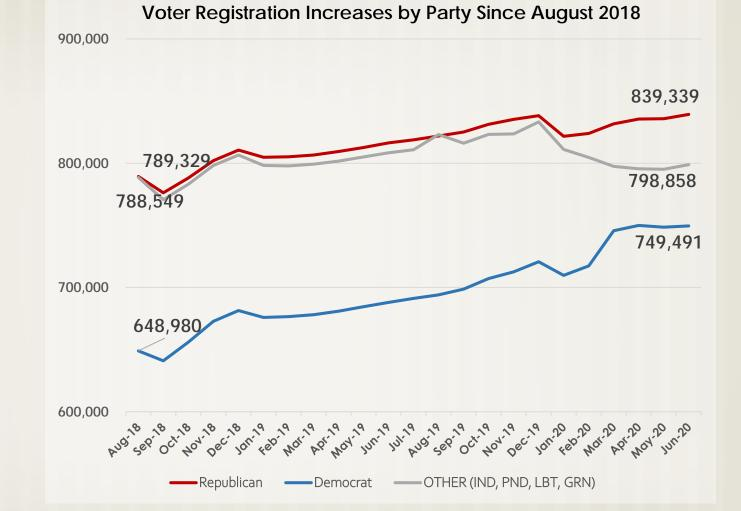




# Voter Registration & Early Voters

- Registration Deadline: 7/6/2020
- Open partisan primary (except for Libertarians)
- Permanent Early Voter List (PEVL)\*
  - 74.3% of all active voters
  - 78.4% of all active Republicans
  - 81.6% of all active Democrats
  - 40.6% of all active Libertarians
  - 62.92% of active Other Voters

\*PEVL Percentages as of 6/16/2020



# COUNTY

#### STRATEGIES TO MAINTAIN SECURITY/INTEGRITY August 2020 Primary Election

## VOTING BY MAIL

- o Only verified registered voters receive a ballot
- Early Ballots are tracked to the voters mailbox and all addresses are pre-verified (NCOA, ACS, Return Service Requested, etc.).
- o 100% Signature verified / multiple checks
- o Staff trained by forensic experts

## IN-PERSON VOTING

- o Bipartisan poll workers
- o Secure transportation of equipment
- Partnerships with ACTIC/MCSO/FBI/Homeland Security

## TABULATION

- o Shared Oversight
- o EAC & SOS certified
- Party observers
- o Badge access, tabulation employees only
- Hardwired isolated network (not connected to the internet)
- o Live camera video feed (24 hours a day / 7 days a week)
- o Logic & Accuracy tests before and after an election
- o Hand count audit





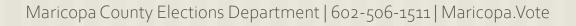
### STRATEGIES TO IMPROVE ACCESS August 2020 Primary Election

## INCREASING ACCESS TO VOTE BY MAIL

- Sending mailers to non-PEVL Voters
- Easier to request an early ballot
  - One-time or permanently
  - Request.Maricopa.Vote / Solicitud.Maricopa.Voto
- O BeBallotReady.Vote
  - New notifications

*	* FICIAL * *
YES, MAIL ME A BALLOT	Autorical by Dat U.S. Process
MAIL ME A BALLOT FOR:   ENVÍEME UNA BOLETA PARA:	The second second second
August 4 Primary 4 de agosto Primaria 3 de noviembre General Permanently Permanentemente	the second secon
VERIFY INFORMATION   VERIFIQUE INFORMACIÓN	UPDATE NAME ON VOTER RECORD ACTUALIZAR EL NOMBRE EN EL REGISTRO DE VOTANTE
Name Nombre Residence Address	ONLY FILL IF NAME LEGALLY CHANGED   SÓLO LLENE SI EL NOMBRE CAMBIÓ LEGALMENTE
Domicilio Mailing Address Dirección de Correspondencia	UPDATE PERMANENT RESIDENCE ADDRESS ACTUALIZAR DOMICILIO PERMANENTE
Date of Birth REQUIRED   OBLIGATORIO Fecha de Nacimiento	RESIDENCE ADDRESS CHANGE   CAMBIO DE DOMICILIO
BALLOT LANGUAGE PREFERENCE   PREFERENCIA DE IDIOMA DE LA BOLETA           English         Spanish           Inglés         Spanish           Para boletas de formato alternativo, como Braile, illame al 602-506-1511.	USE OR ADD MAILING ADDRESS FOR THE FOLLOWING ELECTIONS USAR O AÑADIR DIRECCIÓN DE <i>CORRESPONDENCIA</i> PARA LAS SIGUIENTES ELECCIONES Primary Election General Election Permanent* Elección Primaria Elección General Permanente*
	MAILING ADDRESS CHANGE   CAMBIO DE DIRECCIÓN DE CORRESPONDENCIA *A permanent malling address must be within Arizona. La dirección de correspondencia permanente debe estar dentro de Arizona.
X	**We will only use your phone number if we need to contact you about your ballot. Sólo usaremos su número de teléfono si **PHONE NUMBER   NÚMERO DE TELÉFONO necesitamos contactarlo acerca de su boleta.







#### STRATEGIES TO IMPROVE ACCESS August 2020 Primary Election

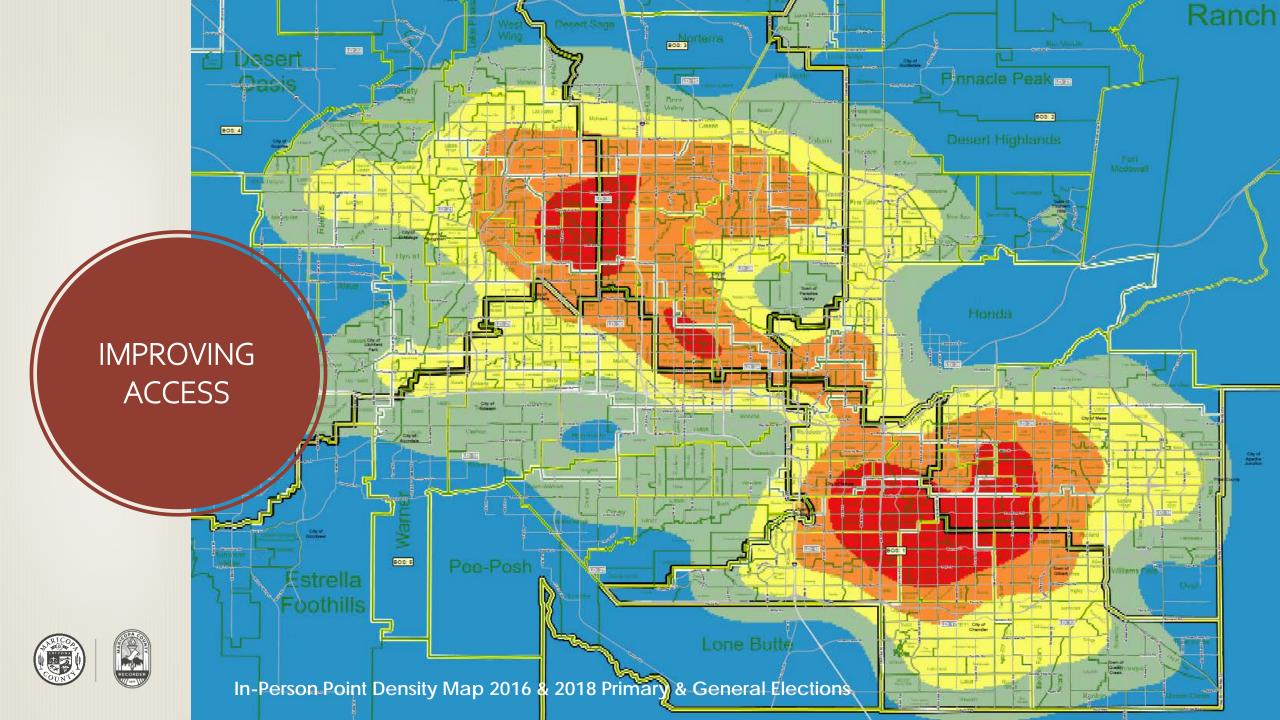


✓ More Early Voting Centers

- O Phased openings (27, 14, 7, 1 day)
- Includes Weekends and Evenings
- ✓ "Vote Anywhere" Vote Centers
  - O Ballot on Demand Printers
  - O 41 VS 90 100
- ✓ Located along light-rail / bus routes
- Located in high density and includes locations that serve Native American & Rural communities







## Turnout Forecast

- o Three Forecast Models
  - Recent Primary Elections
  - Most recent similar elections (2012, 2016, 2018)
  - In-person voters
- Forecasting Turnout helps us:
  - Determine resource needs
  - Implement wait-time reduction strategies

Forecast Model Item	2016	2018	<b>2020</b> (Estimated Range*)
Active Registered Voters	2,056,458	2,229,718	2,395,738 - 2,450,000**
Turnout Percentage (Active Voters Only)	27%	31.4%	29.2 - 31.4%
Total Turnout	483,047	699,636	623,797 – 760,429
Election Day - Eligible Voters Only	84,581	101,464	96,577 – 114,197
Election Day – Provisionals (not Counted)	1,681	2,178	2,026 – 2,178
Election Day Turnout (Election Day & Provisionals)	86,272	103,642	98,603 – 116,375

\*Estimated range is was developed for planning purposes only. \*\* Voter Registration as of 6/16/2020 – 2,402,874





**TURNOUT & WAIT TIMES** Preliminarily Forecast

2,450,000
Registered Voters
As of 4/10/2020: 2,381,279:

**116,000** In-Person Ballots Cast 2016: 70,601 / 2018: 103,642 **4.75%** In-Person Turnout 2016: 3.4% / 2018: 4.65%:

Amount of Voting Locations	Average wait-time 5-7pm	Revised based on strategy*	
75 Vote Centers Estimated Voters Per-Site 5pm – 7pm: 295	31.6 Minutes	23.7 Minutes	
100 Vote Centers Estimated Voters Per-Site 5pm – 7pm: 221	17.8 Minutes	13.3 Minutes	
* Strategy includes direct mailers, 27,14, & 7 days of continuous voting, encouraging early ballot requests			



# STRATEGIES TO IMPROVE RELIABILITY

August 2020 Primary Election





✓ Stress Testing (BOD Printers, Tabulators)

- Ensuring we have sufficient paper to meet demand for early ballot requests
- Leasing retail spaces, convention centers, mall store fronts
- Recruiting, training, and retaining poll workers and central boards
   o 10 poll workers per site

O 30 additional inspector level poll workers

• Moving to online training, while still providing small, in person classes • Cleaning, sanitizing, and safety supplies and equipment

✓ Vote-Anywhere Vote Centers

COPA CO I I I I I I I I RECORDER

# Strategies to Improve Safety



#### **O** IN-PERSON VOTING

- $\checkmark$  Large locations with physical distancing
- ✓ Gloves for all voters
- ✓ PPE for poll workers
- ✓ Frequent cleaning of high touch surfaces

#### **O** VOTER OUTREACH

- Direct Mailer(s) 90-Day Notice / Early Ballot Request Card / Sample Ballot.
- ✓ Emails to PEVL Independents and Non-PEVL Voters
- Encourage early & weekend voting (emergency voting)

#### O SCREENING & PHYSICAL DISTANCING @ MCTEC

- ✓ Temperature Checks
- ✓ Similar Groups / Shifts
- ✓ Physical Distancing & Masks





## **RECRUITMENT & LOCATIONS UPDATE** August 2020 Primary Election

#### LOCATIONS

OAmple space for physical distancing is our top priority

Over 60 Locations Close to Public Transportation

Over 950 Check-in Stations

- 5 Locations at 27 Days (Goal 5)
  54 Locations at 14 Days (Goal 55)
- O 18 Locations at 7 Days (Goal 25)
- O 14 Election Day Only (Goal 15)

O 92 Total Locations (Goal 100)



- ✓ 1,200 poll workers (Goal 1,000 1,100)
- Initial outreach included poll workers that were not in high risk categories
- ✓ Overcome 30 40% absenteeism

# THANK YOU TO OUR PARTNERS!





# Strategies to Improve Tabulation

S

- Dominion Voting Systems
- \$6.1 million lease
- Counts votes faster
  - 3,000 vs 6,000 8,000
- New Ballot Style (ovals not arrows)
- Single vote electronic adjudication capabilities
- Maintains & improves security





New

Tabulation

Equipment





# **QUESTIONS?**

#### Scott Jarrett

Director of Election Day & Emergency Voting Maricopa County Elections Department



Rey Valenzuela

Director of Election Services & Early Voting Maricopa County Elections Department

@RecorderFontes

June 22, 2020 Board of Supervisors Meeting